

Developments in International Migration Statistics

Pamela Cobb 16 September 2014

Developments in Migration Statistics

- Developments in data, reporting and quality
- Work underway for future developments
- Quality of migration estimates
 Comparisons with 2011 Census
 Revised net migration estimates

Developments over last 12 months

- Timeliness LTIM published one quarter earlier from November 2013
- Enhanced Migration Timeline to include EU / Non EU historical patterns
- User guide to Migration Statistics published
- Enhanced information on accuracy of estimates
- Have passed assessment as National Statistics

Developments over last 12 months (continued)

- Research on the quality of international migration estimates
- Short stories published on EU and EU2 (Romania and Bulgarian) migration
- Video podcast published quarterly
- November press conference followed by open presentation (streamed live over internet)

Developments over last 12 months (continued)

- Consultation on country groupings
- Consultation on migration reporting
- Research on quality of non-asylum removals data
- Semaphore (E-borders) research

Progressing work on

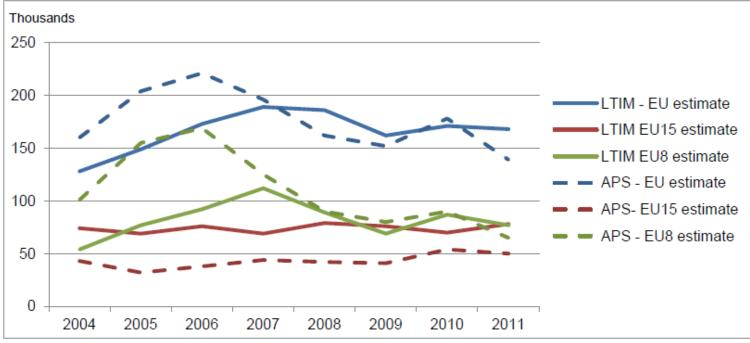
- New country groupings to be available in selected IPS tables from November 2014
- Further developments on outputs
 - Structure / design of MSQR
 - Suite of products
- Inclusion of non-asylum removals data
- Progressing on 'Web Data Access' project will allow further detailed breakdowns from IPS
- Semaphore report to be published end 2014

Quality of LTIM estimates – in light of 2011 Census – Key Findings

Key findings of review (published April 2014):

 IPS missed migration in 2004-2008 especially of EU8 citizens

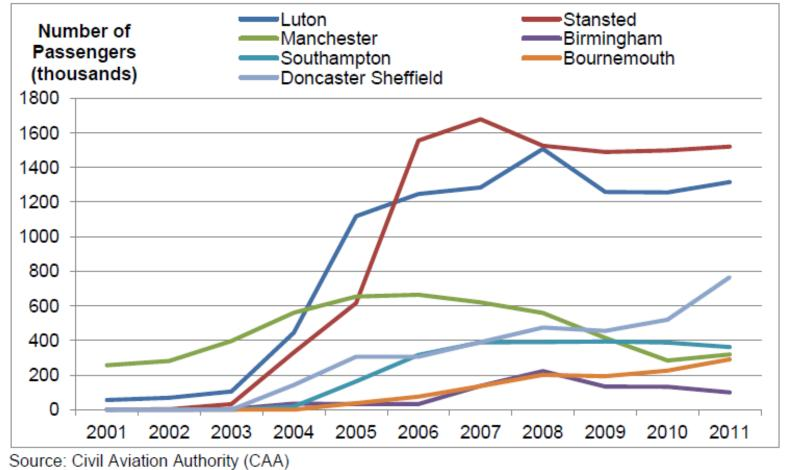
Figure 2.2 Comparison of LTIM immigration estimates and APS implied migration for EU born, United Kingdom, 2004-2011



Source: Office for National Statistics

Key Findings

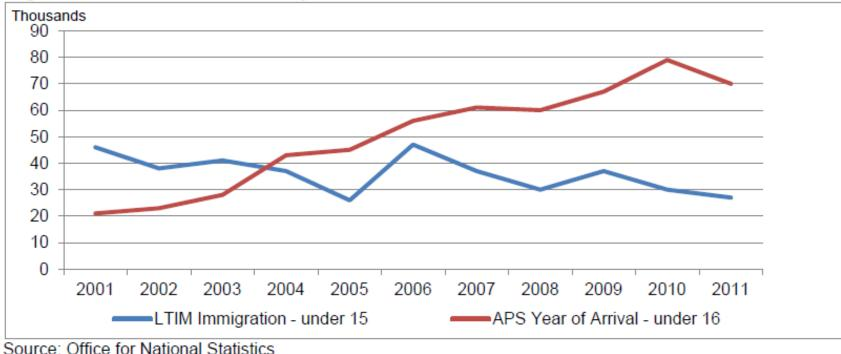
Figure 3.2 Number of passenger journeys between selected UK airports and EU8 countries, 2001-2011



Key findings

• Some evidence from Census, APS and Flag 4 data that IPS underestimated migration of children

Figure 2.4 Comparison of LTIM immigration estimates for under 15 year olds with APS implied migration estimates for under 16 year olds, 2001-2011



Key findings

IPS improvements have reduced uncertainty around estimates and improved balance of sample
No evidence that current LTIM methodology needs adjusting (e.g. Switcher fractions)

Figure 3.5 IPS confidence interval as a percentage of IPS inflow estimates for EU and Non-EU citizens, 2001- 2011 50% 45% 40% 35% 30% EU % 25% Non-EU % 20% 15% 10% 5% 0% 2004 2005 2001 2002 2003 2006 2007 2008 2009 2010 2011

Source: Office for National Statistics

Revised net migration estimates

- Revised net migration estimates for 2001-2011 published
- Fully consistent with results of 2011 Census and previous published mid-year net migration estimates
- Total net migration 346,000 lower than implied by 2011 Census
- Majority of adjustment for 2004-2008 prior to improvements made to IPS

Revised net migration estimates

thousands			
Difference	Original Net migration estimates	Revised Net migration estimates	Calendar year
+ 8	+ 171	+ 179	2001
+ 19	+ 153	+ 172	2002
+ 37	+ 148	+ 185	2003
+ 23	+ 245	+ 268	2004
+ 61	+ 206	+ 267	2005
+ 67	+ 198	+ 265	2006
+ 40	+ 233	+ 273	2007
+ 66	+ 163	+ 229	2008
+ 31	+ 198	+ 229	2009
+ 4	+ 252	+ 256	2010
- 10	+ 215	+ 205	2011

Source: ONS

Guidance for users

- Table 1 in Migration Statistics Quarterly Report
- Tables updated with revised estimates
- Guidance note published
- No further breakdowns of revised figures
- Revisions to estimates for 2010 onwards are small and within confidence intervals

Migration Reporting Consultation

Key Outcomes of consultation:

- Shorter, more flexible MSQR
- Add more on uncertainty of estimates
- Pre-announce short stories where possible
- More on local area/short-term migration data
- Web page linking to all migration data
- Suite of products

Migration Reporting Consultation

- Consultation response Sept/Oct 2014
 - Mocked up version of August MSQR
 - Includes feedback from Good Practice Team
 - Work within ONS to develop more migration products for Theme page
- Implement changes in November 2014 MSQR