

# New developments and future publication plans for Home Office Migration Statistics

Presented by: Amy Everton & Daria Gromyko Home Office Statistics 16 September 2014

### Significant media coverage – data remains high profile

#### theguardian

News Sport Comment Culture Business Money Life & style

News VK news Immigration and asylum

### Net migration to UK soars by 39% to 243,000

Theresa May's vow to reduce Britain's net migration to under 100,000 in tatters after ONS says figure rose 68,000 in last year

#### See the charts: how UK migration breaks down

Alan Travis, home affairs editor theguardian.com, Thursday 28 August 2014 10.40 BST Jump to comments (1102)

**UK Border** 



#### Immigration: 'Significant' Rise In Last Year

Official figures showing a "significant increase" in arrivals to the UK deal a blow to Covernment plans to slash migration

11:30am UK, Thursday 28 August 2014

### The Telegraph

	Home	News	World	Sport	Finance	Comme	nt (	Culture	Travel	Life	Women	Fashion	Lu
1	Politics	s   Inv	estigatio	ns   Ob	its   Educ	ation   I	Earth	Scienc	e   Heal	th   I	Defence	Scotland	Rc
	HOME »	DME » NEWS » UK NEWS » IMMIGRATION											

#### Net migration soars in new blow for Coalition pledge





BBC

Home World UK England N. Ireland Scotland Wales Business Politics Health Education Sci/En

28 August 2014 Last updated at 18:52

< Share 📑 💆 🗠

BREAKINGVIE





Cameron's pledge to slash net migration to below 100,000 left in tatters after 40% increase sees it surge to 243,000 in just 12 months

- $\boldsymbol{\cdot}$  Net migration is the difference between those leaving and arriving each year
- · A surge in EU migrants has seen net migration to the UK soar to 243,000
- In total 560,000 immigrants arrived in Britain in the 12 months to March



WORLD N

MARKETS ~

Migrants from the new EU states of Ron 10 243, the 68,000 rise. Photograph: Oli Scarff/Getty Images

Net migration to Britain has surged by 68,000 leaving in tatters Theresa May's promise to n 100,000 by next May's general election.

The Office of National Statistics (ONS) says to increase in the 12 months to March 2014 was European Union nationals coming to Britain J



Rise in EU migration to Britain tests Cameron's immigration pledge

TECH

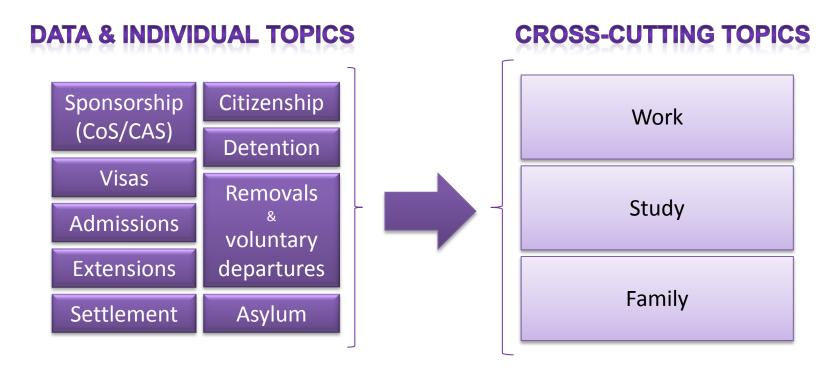
## **Migration Statistics objectives**

- Disseminate immigration statistics so that they are clear, accessible and useful to Government, Parliament and the public
- Increase the understanding of the context of migration
- Promote transparency and trust in Migration Statistics.
- Maintain awareness of context and insights from Home Office and other sources of immigration data and information
- Provide a better understanding of who is coming to the UK and why
- Measure how effective Home Office is at controlling immigration.
- Ensure Home Office outputs meet the requirements and standards of Eurostat and other international statistical organisations.



## What we do

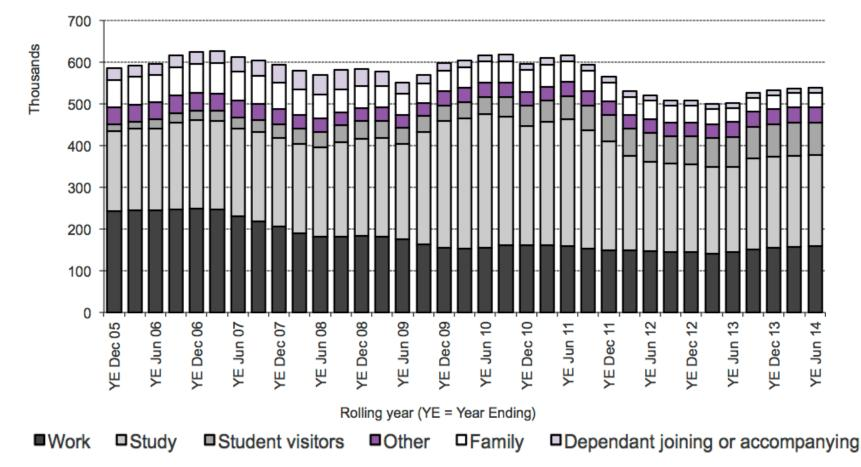
#### The quarterly Immigration Statistics publication:



Other regular work: collaboration with ONS, ad hoc analysis, supplying data to Eurostat, informing policy.



## UK entry clearance visas granted (excluding visitor and transit visas)



• **538,817** <u>visas granted in the YE Jun 2014, inc</u>. student visitors and <u>excl.</u> visitor and transit visas, **7%** <u>higher</u> than the previous 12 months.

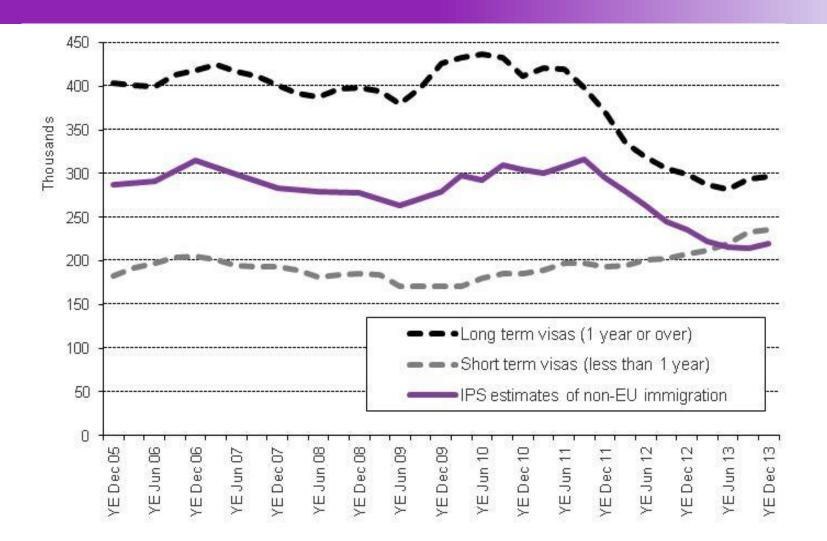
🐻 Home Office

## **Recent Developments**

- Statistical short stories:
  - Visas by length
  - Extension of stay by previous category
- Collaboration with ONS on reports
  - Short-term migration
  - Reports on the non-UK born population
- Leading on longitudinal Migrant Journey analysis
- Development of quarterly data & presentation:
  - e.g. CAS & Detentions data, Visa & Asylum maps.



### Grants of long and short term visas (excluding visitors and transit)

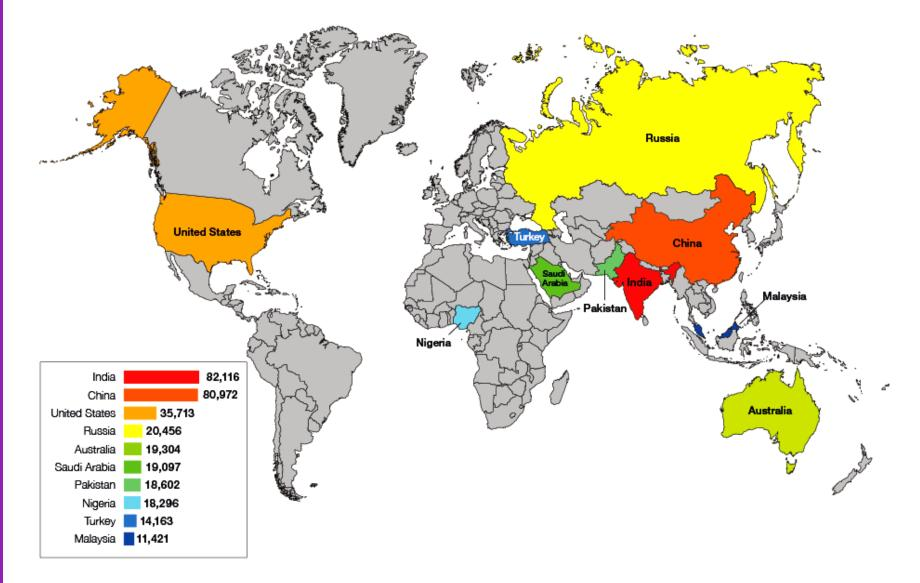


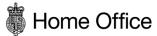
## **Development of quarterly data**

## • CAS for University sector:

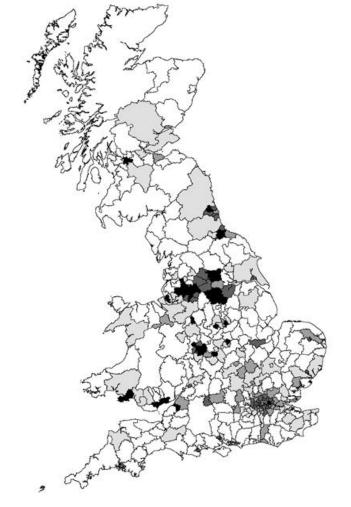
- Now available by nationality (Q3 2014 onwards);
- Revealed that most of the recent fall in visas granted to Indian and Pakistani nationals was outside of the University sector.
- Detentions:
  - Data for children in detention now split by type of accommodation;
  - Data on cumulative length of detention developed.

# Top 10 nationalities granted visas in the year ending June 2014 (Total 538,817, excluding visitor and transit visas)





## Asylum seekers and their dependants supported under Section 95, by local authority, in England, Scotland and Wales as at 31 December 2013



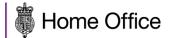
- LAs with 75% of total recipients (30 LAs; 17,073 recipients)
- LAs with the next 20% of total recipients (37 LAs; 4,678 recipients)
- LAs with the next 4% of total recipients (46 LAs; 942 recipients)
- LAs with remaining 1% of total recipients (80 LAs; 163 recipients)
- LAs with no recipients of asylum support (187 LAs)



(1) Numbers of those in receipt of Section 95 support excludes those in Northern Ireland and cases where no Unitary or Local Authority geographic location information is available.

## **Future developments**

- Migrant Journey report official statistics
- Short term vs. long term migration
- Detention in prisons under Immigration Act powers
- Develop CoS and CAS data
- Update to geographical regions (ONS)
- Considering a family route short story
- Further split on visit visas business and non-business
- Visas by age/gender (annually) and applications/refusals by nationality and category
- Transparency data



# **Contacts & future events**

#### Contacts

<u>Chris.Kershaw@homeoffice.gsi.gov.uk</u> <u>David.Matz@homeoffice.gsi.gov.uk</u> (managed migration) <u>Amy.Everton@homeoffice.gsi.gov.uk</u> (asylum/enforcement, quarterly publication)

<u>MigrationStatsEnquiries@homeoffice.gsi.gov.uk</u>

Migration Statistics JISCMAIL list https://www.jiscmail.ac.uk/cgibin/webadmin?A0=MIGRATION-STATS

#### **Next MSUF conference planned for September 2015**

